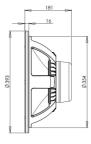


15NW100 8Ω

LF Drivers - 15.0 Inches



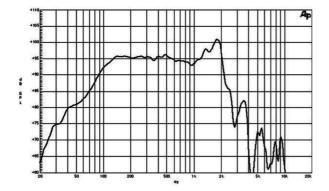


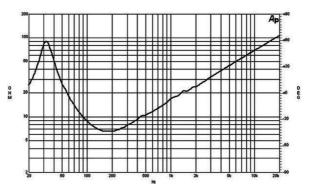


- 2000 W continuous program power capacity
- 100 mm (4 in) copper voice coil
- 35 1500 Hz response
- 97 dB sensitivity
- FEA optimized Neodymium magnet assembly
- Double silicone spider with optimized compliance
- Ventilated voice coil gap for reduced power compression

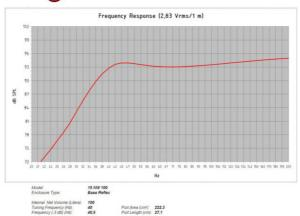


LF Drivers- 15.0 Inches









SPECIFICATIONS

Nominal Diameter	380 mm (15.0 in)
Nominal Impedance	8 Ω
Minimum Impedance	6.2 Ω
Nominal Power Handling ¹	1000 W
Continuous power handling ²	2000 W
Sensitivity (1W/1m) ³	97.0 dB
Frequency Range	35 - 1500 Hz
Voice Coil Diameter	100 mm (4.0 in)
Winding Material	Copper
Former Material	Glass Fibre
Winding Depth	25.0 mm (1.0 in)
Magnetic Gap Depth	12.0 mm (0.5 in)
Flux Density	1.2 T

DESIGN

Surround Shape	Triple Roll
Cone Shape	Radial
Magnet Material	Neodymium Inside Slug
Spider	Double Silicone
Pole Design	T-Pole
Woofer Cone Treatment TWF	Waterproof Both Sides
Recommended Enclosure	e 100.0 dm ³ (3.53 ft ³)
Recommended Tuning	40 Hz

Excursion Limited Maximum SPL at 1 meter (dB): 121,0 equal to 114.8 Watts (Bass Band Power Rating)
Thermal Limited Maximum SPL at 1 meter (dB): 124,8 equal to 1000,0 Watts (Mid Band Power Rating)

PARAMETERS⁴

Resonance Frequency	33 Hz
Re	5.1 Ω
Qes	0.23
Qms	4.3
Qts	0.22
Vas	139.0 dm ³ (4.9 ft ³)
Sd	855.0 cm ² (132.5 in ²)
ηο	2.1 %
Xmax	± 9.0 mm
Xvar	± 11.0 mm
Mms	173.0 g
BI	28.0 Txm
Le	1.9 mH
EBP	143 Hz

MOUNTING AND SHIPPING INFO

SERVICE KIT

Overall Diameter	393 mm (15.5 in)	
Bolt Circle Diameter	374 mm (14.7 in)	
Baffle Cutout Diameter	354.0 mm (13.9 in)	
Depth	181 mm (7.1 in)	
Flange and Gasket Thickne	ess 16 mm (0.62 in)	
Air Volume Occupied by Dri		
	6.0 dm ³ (0.21 ft ³)	
Net Weight	8.6 kg (18.9 lb)	
Shipping Units	1	
Shipping Weight	9.9 kg (21.83 lb)	
Shipping Box	16.73x16.73x8.82 in)	

- 2 hours test made with continuous pink noise signal within the range Fs-10Fs. Power calculated on rated minumum impedance. Loudspeaker in free air.
 Power on Continuous Program is defined as 3 dB greater than the Nominal rating.
 Applied RMS Voltage is set to 2.83 V for 8 ohms Nominal Impedance.
 Thiele-Small parameters are measured after a high level 20 Hz sine wave preconditioning test.