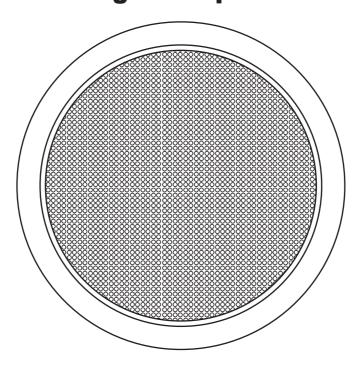


# www.cleveracoustics.co.uk Ceiling Loudspeakers



CS 56LC - 100V 5" 6W Order code: CRSP09

CS 69LC - 100V 6" 9W Order code: CRSP10

**USER MANUAL** 

#### WARNING

### FOR YOUR OWN SAFETY, PLEASE READ THIS USER MANUAL CAREFULLY BEFORE YOUR INITIAL START-UP!



## INPUT VOLTAGE OF 70-100V

CAUTION!



#### **SAFETY INSTRUCTIONS**

Every person involved with the installation, operation & maintenance of this equipment should:

- Be competent
- Follow the instructions of this manual



## CAUTION! TAKE CARE USING THIS EQUIPMENT! HIGH VOLTAGE-RISK OF ELECTRIC SHOCK!!



Before your initial start-up, please make sure that there is no damage caused during transportation. Should there be any, consult your dealer and do not use the equipment.

To maintain the equipment in good working condition and to ensure safe operation, it is necessary for the user to follow the safety instructions and warning notes written in this manual.

Please note that damages caused by user modifications to this equipment are not subject to warranty.

1......

#### IMPORTANT:

The manufacturer will not accept liability for any resulting damages caused by the non-observance of this manual or any unauthorised modification to the equipment.

- Never let the loudspeaker cable come into contact with other cables. Handle the loudspeaker cable and all mains voltage connections with particular caution!
- Never remove warning or informative labels from the equipment.
- Do not open the equipment and do not modify the equipment.
- Do not switch the equipment on and off in short intervals, as this will reduce the system's life.
- Do not expose to flammable sources or gases.
- Make sure that the speaker-cable is never crimped or damaged. Check the equipment and the speaker-cable periodically.
- If the equipment is dropped or damaged, disconnect the supply immediately. Have a qualified engineer inspect the equipment before operating again.
- If your product fails to function correctly, discontinue use immediately. Pack the unit securely (preferably in the original packing material), and return it to your Prolight dealer for service.
- Repairs, servicing and power connection must only be carried out by a qualified technician. THIS UNIT CONTAINS NO USER SERVICEABLE PARTS.
- · WARRANTY; One year from date of purchase.

#### **OPERATING DETERMINATIONS**

If this equipment is operated in any other way, than those described in this manual, the product may suffer damage and the warranty becomes void.

Incorrect operation may lead to danger e.g.: short-circuit, burns, electric shocks etc.

Do not endanger your own safety and the safety of others! Incorrect installation or use can cause serious damage to people and property.

٠2

The 100V ceiling loudspeakers are designed specifically for use in permanent audio installations, where reliability and premium sound quality are a must. Highly rugged construction and high efficiency design make this loudceiling speaker perfect for continuous duty applications.

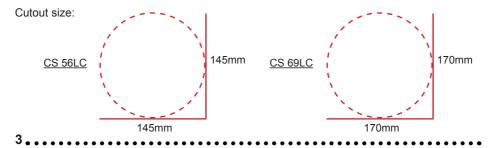
This ceiling loudspeaker is warranted from defects for one year from the date of purchase. Should your ceiling speaker require service, either within or beyond that warranty period, please contact your Prolight Dealer.

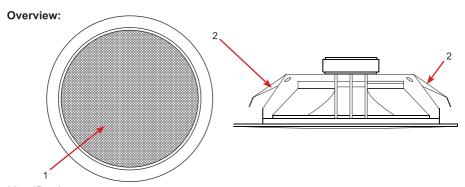
Please take the time to read this document completely prior to installation of this product.

#### Features:

- Dual cone woofer for extended upper frequency response
- · Low profile design blends into environments
- 3 power taps @ 100V: 3W, 6W and 9W (CS 69LC)
- 3 power taps @ 100V: 1.5W, 3W and 6W (CS 56LC)
- · ABS baffle with metal grille
- · Spring clip mounting for easy installation
- Supplied with template to aid installation Please note the white housing colour is RAL9010

Specifications	CS 56LC	CS 69LC
Input:	70V, 100V	70V, 100V
Power taps @ 100V:	1.5W, 3W, 6W	3W, 6W, 9W
Power taps @ 70V:	0.75W, 1.5W, 3W	1.5W, 3W, 4.5W
Impedance:	1.7kΩ, 3.3kΩ, 6.7kΩ	1.1kΩ, 1.7kΩ, 3.3kΩ
Sensitivity (1W/1m):	89dB (±3dB)	91dB (±3dB)
Maximum SPL (Rated W/1m):	96dB	101dB
Frequency response:	80Hz-18kHz	80Hz-18kHz
Drivers:	5" full range	6" full range
Connections:	Flying leads	Flying leads
Cutout:	145mmØ	170mmØ
Dimensions:	80 x 170mmØ	80 x 200mmØ
Weight:	0.75kg	0.9kg
Order code:	CRSP09	CRSP10





#### Identification:

- 1. Loudspeaker grille
- 2. Spring clips Use these clips to install and mount the unit into the ceiling.

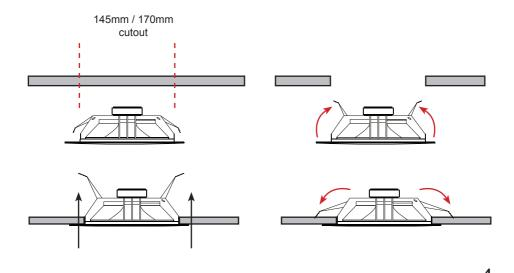
#### **Ceiling Installation**

The ceiling loudspeaker can be installed in a ceiling,

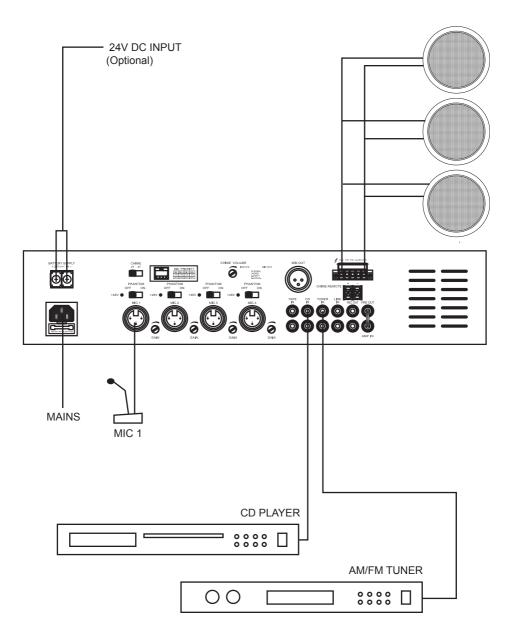
Before installing the loudsspeaker, make sure that the installation area can hold a minimum point load of 10 times the installations weight.(e.g.12kg x 10 = 120kg point load).

The durability of the installation depends very much on the material used at the installation area (building material), such as wood, concrete and brick etc.

This is why the fixing material must be chosen to suit the ceiling material. Always ask a specialist for the correct plug/screw combination indicating the maximum load and building material.



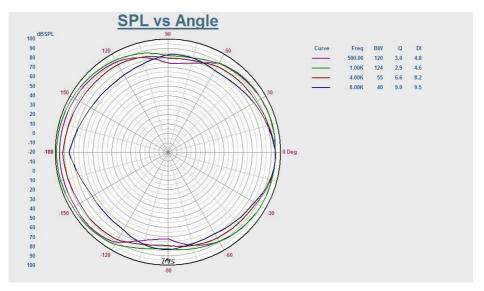
#### Connections:



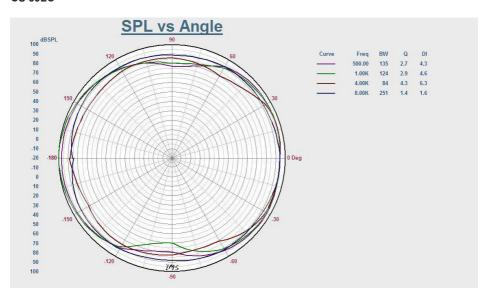
5

#### Dispersion characteristics:

#### CS 56LC



#### CS 69LC





#### CAUTION - DANGER TO LIFE SWITCH OFF AMPLIFIER AND DISCONNECT THE SPEAKER BEFORE STARTING MAINTENANCE



#### **Cleaning and Maintenance**

We recommend a frequent cleaning of the product. Please use a soft lint free and moistened cloth. Never use alcohol or solvents.

There are no serviceable parts inside the product except for the fuse. Maintenance and service operations are only to be carried out by authorised dealers.

#### **English**



## Correct Disposal of This Product (Waste Electrical & Electronic Equipment)

(Applicable in the European Union and other European countries with seperate collection systems)

This marking shown on the product or its literature, indicates that it should not be disposed with other household wastes at the end of its working life. To prevent possible harm to the environment or human health from uncontrolled waste disposal, please seperate this from other types of wastes and recycle it responsibly to promote the sustainable reuse of material resources.

Household users should contact either the retailer where they purchased this product, or their local government office, for details of where and how they can take this item for environmentally safe recycling.

Business users should contact their supplier and check the terms and conditions of the purchase contract. This product should not be mixed with other commercial wastes for disposal.



www.cleveracoustics.co.uk