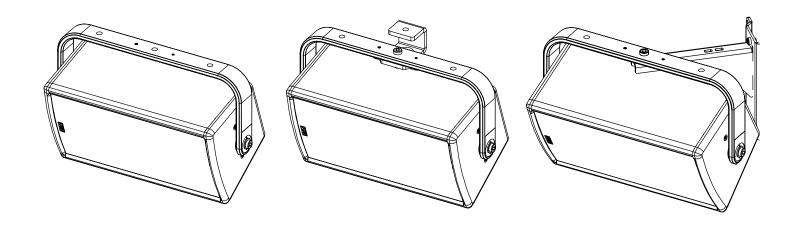
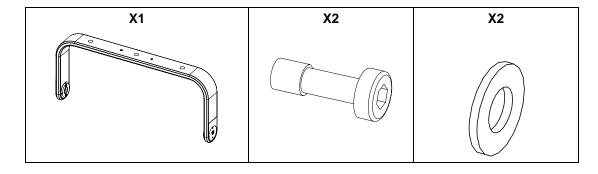




Horizontal bracket 365mm

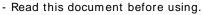


Contents:



Weight: 1 kg / 2.2 lb

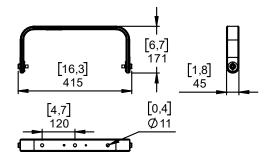




- Keep this document.Observe all warnings and cautions.



Dimensions:



Safety

For permanent installation, use the provided thread lock coated screws.

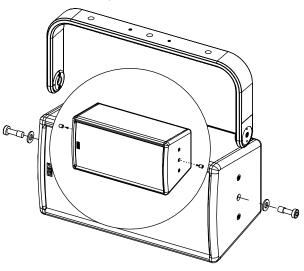
Please, select screws and mounting location supporting 4 times the system weight.

Inspect bolted assemblies periodically.

Use:

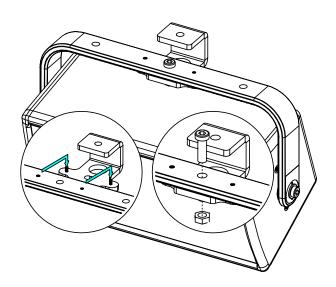
Remove the M10 inserts from each side.

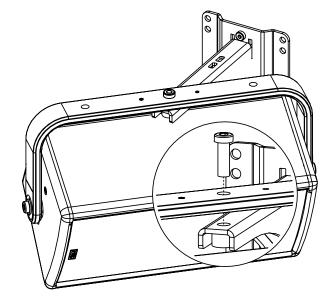
Place HBRK365 on ePS6, use only fasteners provided. Tight properly.



Place on CLADAPT, use the 2 guides. Tight with the fasteners provided with CLADAPT.

Place on WM200. Tight with the screw provided with WM200.





- . NEXO cannot accept responsibility for accidents caused by any factor other than defects in this product itself.
- Please check the web site <u>nexo-sa.com</u> for the latest update.



- Read this document before using.
- Keep this document.
- Observe all warnings and cautions.

